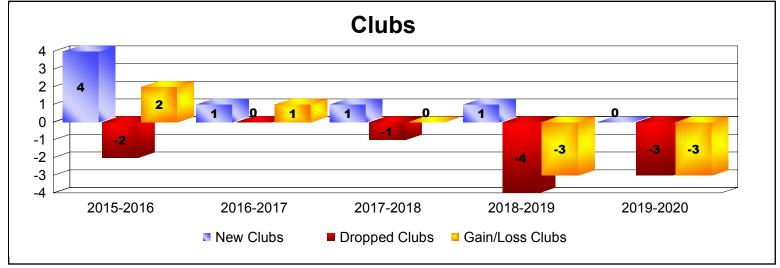
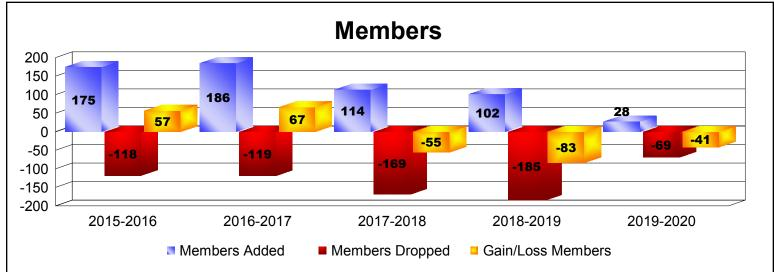
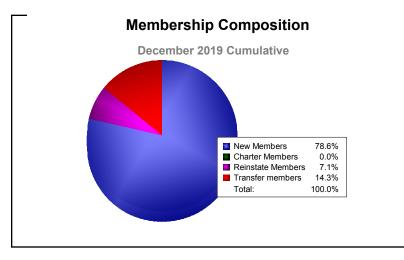
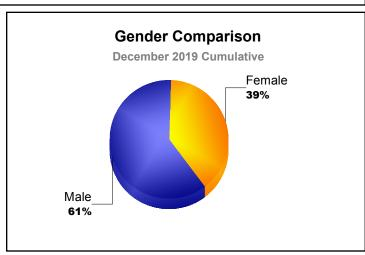
District O 5 As of December 2019 Cumulative

Year	New Clubs	Dropped Clubs	Gain/ Loss Clubs	New Members	Charter Members	Reinstate Members	Transfer Members	Total Member Added	Total Members Dropped	Gain/ Loss Members
2015-2016	4	-2	2	81	89	1	4	175	-118	57
2016-2017	1	0	1	163	21	1	1	186	-119	67
2017-2018	1	-1	0	78	28	2	6	114	-169	-55
2018-2019	1	-4	-3	73	21	3	5	102	-185	-83
2019-2020	0	-3	-3	22	0	2	4	28	-69	-41
Average	1	-2	-1	83	32	2	4	121	-132	-11









MBR0065 Page 1 of 1 1/6/2020 4:35:56AM